Print Forms (data) Page 1 of 59

#### Human Resources 2016-17

Institution: University of Missouri-St Louis (178420)

User ID: 29C0011

#### Overview

Human Resources Overview	
Welcome to the IPEDS Human Resources (HR) survey component. The HR component collects important information about your institution's staff.	
Data Reporting Reminders	
<ul> <li>Report each employee only once. If an employee could be coded in more than one occupation, code the employee in the occupation that requires the highest level of skill OR if there is no measurable difference in skill requirements, code the employee in the occupation in which they spend the most time.</li> <li>Report staff members difficult to ca ting institutions on medic.l school, instructio nal staff - both with and without faculty status.</li> </ul>	ly) include all full-time, non-
See the instructions for the <b>Key Reporting Concepts</b> section basic reporting completing the Human Resources survey component.	concepts that will assist you
Resources:	
To download the survey materials for this component: Survey Materials	
All staff must now be reported using the new IPEDS occupational categories, which align with the 2010 Standard Occupational Classification (SOC) codes. Additional information and resources can be found in	

If you have questions about completing this survey, please contact the IPEDS Help Desk at 1-877-225-2568.

the <u>IPEDS HR/SOC Information Center</u>, including general information about the SOC, the IPEDS/SOC crosswalk, a SOC Browse Tool, frequently asked questions, and web tutorials.

	sity of Missouri-St Louis (178420)	User ID: 29C0011				
Human Resour	ces Screening Questions					
0						

Institution: University of Missouri-St Louis (178420)  Part A1 - Full-time Instructional Staff by Academic Rank and Tenure	User ID: 29C0011 • Status - Tenured

Print Forms (data) Page 4 of 59

Race and ethnicity unknown	0	0	0	0	0	0	0
Total women	34	49	0	0	0	0	83
Total (men+women)	101	99	0	0	0	0	200
Total from prior year							219

Print Forms (data) Page 5 of 59

User ID: 29C0011

Institution: University of Missouri-St Louis (178420)

### Part A1 - Full-time Instructional Staff by Academic Rank and Tenure Status - On Tenure Track

# Number of <u>Full-time</u> <u>Instructional Staff</u> With <u>Faculty Status</u> On <u>Tenure Track</u>

#### As of November 1, 2016

- · Report Hispanic/Latino individuals of any race as Hispanic/Latino
- · Report race for non-Hispanic/Latino individuals only
- · Include both Primarily Instruction and Instruction Combined with Research and/or Public Service

Men

			No				
Race/ethnicity	Professors	Associate Assistant ors professors professors Instructors Lecturers		Lecturers	academic rank	Total	
Nonresident alien	0	0	4	0	0	0	4
Hispanic/Latino	0	0	0	0	0	0	0
American Indian or Alaska Native	0	0	0	0	0	0	0
Asian	0	0	2	0	0	0	2
Black or African American	0	0	3	0	0	0	3
Native Hawaiian or Other Pacific Islander	0	0	0	0	0	0	0
<u>White</u>	0	2	12	0	0	0	14
Two or more races	0	0	0	0	0	0	0
Race and ethnicity unknown	0	0	0	0	0	0	0
Total men	0	2	21	0	0	0	23

		No					
Race/ethnicity	Associate Assistant Professors professors professors Instructors Lecturers					academic rank	Total
Nonresident alien	0	0	3	0	0	0	3
Hispanic/Latino	0	0	0	0	0	0	0
American Indian or Alaska Native	0	0	0	0	0	0	0
Asian	0	0	4	0	0	0	4
Black or African American	0	0	4	0	0	0	4
Native Hawaiian or Other Pacific Islander	0	0	0	0	0	0	0
White	1	1	20	0	0	0	22
Two or more races	0	0	0	0	0	0	0

Race and ethnicity unknown	0	0	2	0	0	0	2
Total women	1	1	33	0	0	0	35
Total (men+women)	1	3	54	0	0	0	58
Total from prior year							58

Race and ethnicity unknown	0	0	0	0	0	0	0
Total women	0	0	0	0	0	0	0
Total (men+women)	0	0	0	0	0	0	0

### Part A1 - Full-time Instructional Staff by Academic Rank and Tenure Status - Annual Contract

# Number of <u>Full-time</u> <u>Instructional Staff</u> With <u>Faculty Status</u> Not on Tenure Track - Annual Contract

#### As of November 1, 2016

- Report Hispanic/Latino individuals of any race as Hispanic/Latino
- Report race for non-Hispanic/Latino individuals only
- Include both Primarily Instruction and Instruction Combined with Research and/or Public Service

#### Men

		No					
Race/ethnicity	Associate Assistant Professors professors professors Instructors Lecturers				academic rank	Total	
Nonresident alien	0	0	3	0	0	1	4
Hispanic/Latino	0	0	0	0	0	0	0
American Indian or Alaska Native	0	0	0	0	0	0	0
Asian	1	2	0	0	0	0	3
Black or African American	0	1	1	0	0	0	2
Native Hawaiian or Other Pacific Islander	0	0	0	0	0	0	0
<u>White</u>	12	17	18	0	5	0	52
Two or more races	0	0	0	0	0	0	0
Race and ethnicity unknown	0	0	2	0	0	0	2
Total men	13	20	24	0	5	1	63

		No					
Race/ethnicity	Professors	Associate professors	Assistant professors	Instructors	Lecturers	academic rank	Total
Nonresident alien	0	/ 0	3	0	0	1	3
Hispanic/Latino	0	2	0	0	0	0	2

Two or more races	0	000	0 2	0	0	0	2
Race and ethnicity unknown							

Part A1 - Full-time Instructional Staff by Academic Rank and Tenure Status - Less-Than-Annual Contract

User ID: 29C0011

## Number of <u>Full-time</u> <u>Instructional Staff</u> With <u>Faculty Status</u> <u>Not on Tenure Track</u> - <u>Less-than-annual Contract</u>

#### As of November 1, 2016

- Report Hispanic/Latino individuals of any race as Hispanic/Latino
- · Report race for non-Hispanic/Latino individuals only
- · Include both Primarily Instruction and Instruction Combined with Research and/or Public Service

#### Men

		No					
Race/ethnicity	Professors	Associate professors	Assistant professors	Instructors	Lecturers	academic rank	Total
Nonresident alien	0	0	0	0	0	0	0
Hispanic/Latino	0	0	0	0	0	0	0
American Indian or Alaska Native	0	0	0	0	0	0	0
<u>Asian</u>	0	0	0	0	0	0	0
Black or African American	0	0	0	0	0	0	0
Native Hawaiian or Other Pacific Islander	0	0	0	0	0	0	0
<u>White</u>	0	0	0	1	0	0	1
Two or more races	0	0	0	0	0	0	0
Race and ethnicity unknown	0	0	0	0	0	0	0
Total men	0	0	0	1	0	0	1

	Academic Rank					No	
Race/ethnicity	Professors	Associate professors	Assistant professors	Instructors	Lecturers	academic rank	Total
Nonresident alien	0	0	0	0	0	0	0
Hispanic/Latino	0	0	0	0	0	0	0
American Indian or Alaska Native	0	0	0	0	0	0	0
Asian	0	0	0	0	0	0	0
Black or African American	0	0	0	0	0	0	0
Native Hawaiian or Other Pacific Islander	0	0	0	0	0	0	0
White	0	0	0	0	0	0	0
Two or more races	0	0	0	0	0	0	0

Print Forms (data) Page 12 of 59

Race and ethnicity unknown	0	0	0	0	0	0	0
Total women	0	0	0	0	0	0	0
Total (men+women)	0	0	0	1	0	0	1
Total from prior year							5

Print Forms (data) Page 13 of 59

User ID: 29C0011

Institution: University of Missouri-St Louis (178420)

Part A1 - Full-time Instructional Staff by Academic Rank and Tenure Status - Indefinite duration Contract

## Number of <u>Full-time</u> <u>Instructional Staff</u> With <u>Faculty Status</u> Not on Tenure Track - <u>Indefinite duration contract</u>

#### As of November 1, 2016

- · Report Hispanic/Latino individuals of any race as Hispanic/Latino
- · Report race for non-Hispanic/Latino individuals only
- · Include both Primarily Instruction and Instruction Combined with Research and/or Public Service

#### Men

		No					
Gender and race/ethnicity	Professors	Associate professors	Assistant professors	Instructors	Lecturers	academic rank	Total
Nonresident alien	0	0	0	0	0	0	0
Hispanic/Latino	0	0	0	0	0	0	0
American Indian or Alaska Native	0	0	0	0	0	0	0
Asian	0	0	0	0	0	0	0
Black or African American	0	0	0	0	0	0	0
Native Hawaiian or Other Pacific Islander	0	0	0	0	0	0	0
White	0	0	0	0	0	0	0
Two or more races	0	0	0	0	0	0	0
Race and ethnicity unknown	0	0	0	0	0	0	0
Total men	0	0	0	0	0	0	0

	Academic Rank					No	
Gender and race/ethnicity	Associate Assistant Professors professors professors Instructors		Lecturers	academic rank	Total		
Nonresident alien	0	0	0	0	0	0	0
Hispanic/Latino	0	0	0	0	0	0	0
American Indian or Alaska Native	0	0	0	0	0	0	0
Asian	0	0	0	0	0	0	0
Black or African American	0	0	0	0	0	0	0
Native Hawaiian or Other Pacific Islander	0	0	0	0	0	0	0
White	0	0	0	0	0	0	0
Two or more races	0	0	0	0	0	0	0

Race and ethnicity unknown	0	0	0	0	0	0	0
Total womenTo&TjTT3 T11521 0 0	1 22 <b>6</b> l						

Print Forms (data) Page 15 of 59

User ID: 29C0011

Institution: University of Missouri-St Louis (178420)

Part A1 - Full-time Instructional Staff - Without Faculty Status

## Number of <u>Full-time</u> <u>Instructional Staff</u> Without Faculty Status As of November 1, 2016

- · Report Hispanic/Latino individuals of any race as Hispanic/Latino
- · Report race for non-Hispanic/Latino individuals only
- · Include both Primarily Instruction and Instruction Combined with Research and/or Public Service

Men	
Race/ethnicity	Without Faculty Status
Nonresident alien	0
Hispanic/Latino	0
American Indian or Alaska Native	0
Asian	0
Black or African American	0
Native Hawaiian or Other Pacific Islander	0
<u>White</u>	0
Two or more races	0
Race and ethnicity unknown	0
Total men	0
Women	
Race/ethnicity	Without Faculty Status
Nonresident alien	0
Hispanic/Latino	0
American Indian or Alaska Native	0
Asian	0
Black or African American	0
Native Hawaiian or Other Pacific Islander	0
White	0
Two or more races	0
Race and ethnicity unknown	0
Total women	0
Total (men+women)	0
Total from prior year	

Institution: University of Missouri-St Louis (178420) User ID: 29C0011 Part A2 - Full-time Instructional Staff by Function 0 0

Institution: University of Missouri-St Louis (178420  Part A3 - Full-time Instructional Staff -	User ID: 29C0011		

Institution: University of Missouri-St Louis (178420)  Part B1 - Full-time Non-instructional Staff by Occupational Category	User ID: 29C0011


Print Forms (data) Page 19 of 59

Total (men+women)	426	13	12
Total from prior year	449	10	12

User ID: 29C0011

### Part B1 - Full-time Non-instructional Staff by Occupational Category

Number of <u>Full-time</u> Non-instructional Staff by Occupationacupationacupa						
				<u>@</u>		



Rojā. Žan	2	5	2	3	1
teleni/ cdepo Ed	0	0	0	0	0
<b>l</b> ∌V	8	3	2	9	5
(Table)	1	0	1	1	0
<b>Ect</b> y tav∕	1	1	2	4	0
Total women	2	23	2	8	7
Total (men+women)	9	7	9	2	2
<u>Rej</u> o	203	84	92	198	13

150 HID)

Part B1 - Full-time Non-instructio

nal Staff by Occupational Category

## Number of <u>Full-time</u> Non-instructional Staff by Occupational Category

As of November 1, 2016

· Report Hispanic/Latino individuals of any race as Hispanic/Latino

Report race for	r non-Hispanic/Lat	ino individuals o	only			
Men						
<b>\$</b>	6 6 30- 30- 50- 30- 90	66 <u>R</u> <u>B</u> <u>B</u> 40	66 6 6 80 30	Ed	E	E E E E E E E E E E E E E E E E E E E
<u>th</u>	0	0	0	0	0	ъ
<u>M</u>	1	0	0	1	1	2
(Act)	0	0	0	1	0	2
<u>Ä</u>	0	0	0	0	0	2
<b>Rifi</b> <u>An</u>	8	0	5	4	0	g
<u>ttial/</u>	0	0	0	0	0	1
<u>lav</u>	3	1	4	2	2	8
Timen 6:	0	0	0	0	0	2
<u>BE</u> <u>ta</u>	1	0	1	1	0	Ф
Total men	9	1	Q	3	3 5	
Women						ı
<b>B</b>	6 6 70 30 50 50 70 90	6d R D 40	691 18th 16 19 30	bi 6 6 6 6b/ 60 40 40 40		6i To A Ei ien ji
th .	0	0	0	0	0	3
jši	3	0	4	0	0	Q
iAdal change	0	0	2	0	0	3

Part B2 - Full-time Non-instructional Staf

f by Occupational Category and Tenure

User ID: 29C0011

Status

### Number of Full-time Non-instructional Staff

As of November 1, 2016

#### With Faculty Status

Occupational category	<u>Tenured</u>	<u>On</u> Tenure Track	Multi-year	Not on T	Fenure Track  Less-than- annual contract	Indefinite duration (continuing or at-will)	Without Faculty Status	Total 7	
Research staff	1	0	0	12	0	0	0	13	
Public Service staff	0	0	0	12	0	0	0	12	
Archivists, Curators, and Museum Technicians 25-4010	0	0	0	0	0	0	1	1	
<u>Librarians</u> 25-4020	0	0	0	0	0	0	15	15	
<u>Library Technicians</u> 25-4030	0	0	0	0	0	0	0	0	
Student and Academic Affairs and Other Education Services Occupations 25-2000 + 25-3000 + 25-9000	0	0	0	0	0	0	8	8	
Management Occupations 11-0000	15	0	0	7	0	0	168	190	
Business and Financial Operations Occupations 13-0000	0	0	0	0	0	0	77	77	
Computer, Engineering, and Science Occupations 15-0000 + 17-0000 + 19-0000	0	0	0	6	0	0	87	93	
Community, Social Service, Legal, Arts, Design, Entertainment, Sports, and Media Occupations 21-0000 + 23-0000 + 27-0000	0	0	0	0	0	0	204	204	
Healthcare Practitioners and Technical									

Total	16	0	0	39	0	0	570	625
Total from prior year	17	1		38	0		577	633

Institution: University of Missouri-St Louis (178420) Part C - Full-time Summary	User ID: 29C0011

Office and Administrative Support Occupations 43-0000	157	
Natural Resources, Construction, and Maintenance Occupations 45-0000 + 47-0000 + 49-0000	32	
Production, Transportation, and Material Moving Occupations 51-0000 + 53-0000	4	
Total	1,335	1,335 1,335

Part G - Salaries Worksheet

Number of Full-time Instructional Staff

User ID: 29C0011

Part G - Salary Outlays for Instructional Staff


### Salary Outlays


User ID: 29C0011

	for Full-time Inst_ructional Staff_							
			Annua	l Salary Outlays, 201	6-17			
Report the second	ne TOTAL A	NNUAL s	alary outlays fo r the	full-time instructional s	taff repor			
			_					
				1				

Institution: University of Missouri-St Louis (178420) Part G - Average Salary by academic rank					User ID: 29C001		
		ı	ı				

Institution: University of Missouri-St Louis (178420) Part G - Salary Outlays for Non-instructional Staff		User ID: 29C0011
	<b>@</b>	<b>②</b>





<b>8 1 1 1 1 1 1 1 1 1 1</b>							
NAV							

		- 500		<b>EIIO</b> )	
Part D - Part-time	Staff by Occup	pational Category	,		

<b>Riã</b> <b>À</b> n	2	2	0	0	1	Б
bbs/ cdB? Ed	0	0	0	0	0	0
<b>l</b> ₩V	2	0	3	8	0	9
Taben B	0	0	0	0	0	2
Eci ta tav	1	0	0	0	0	3
Total women	5	2	8	8	1 8	
Total (men+women)	2	3	ф	8	5 <b>a</b>	
<b>B B B B B B B B B B</b>	14	9	72	32	3	737

Institution: University of Missouri-St Louis (178420)

# Part D - Graduate assistants

## Number of Graduate Assistants

User ID: 29C0011

As of November 1, 2016

Report Hispanic/Latino individuals of ar     Report race for non-Hispan ic/Latino in				
Men				
Race/ethnicity	<u>Teaching</u> 25-1191	<u>Research</u>	Other 11-0000, 13-0000, 15-0000, 17-0000, 19-0000, 21-0000, 23-0000, 27-0000, 25-4000, 25-4010, 25-4020, 25-4030, 25-2000, 25-3000, 25-9000, 29-0000	Total
Nonresident alien	9	18	7	34
₽9span@/Latino				

Print Forms (data) Page 42 of 59

Race and ethnicity unknown	5	4	4	13
Total women	102	70	43	215
Total (men+women)	170	115	66	351
Total from prior year	173	156	45	374

Institution: University of Missouri-St Louis (178420)  User ID: 29C0011								
Part E - Part-time Staff by Occupa	tional Category and Tenure Status							

Print Forms (data) Page 44 of 59

Healthcare Practitioners and Technical Occupations 29-0000	0	0	0	0	0	0	5	5
Total	10	0	0	8	431	0	76	525
Total from prior year	1	0		8	518		80	607

Print Forms (data) Page 45 of 59

User ID: 29C0011

Institution: University of Missouri-St Louis (178420)

Part F - Part-time Summary

### Summary of Part-time Staff

### As of November 1, 2016

## With Faculty Status

				Not o	n Tenure Tr	ack	Without	
Occupational category	Tenured	On Tenure Track	Multi- year	Annual contract	Less- than- annual contract	Indefinite duration (continuing or at-will)	Faculty Status	Total
Primarily Instruction	10	0	0	4	375	0	0	389
Exclusively credit	10	0	0	4	375	0	0	389
Exclusively not-for-credit	0	0	0	0	0	0	0	0
Combined credit/not-for-credit	0	0	0	0	0	0	0	0
Instruction/research/public service staff	0	0	0	0	3	0	0	3
Research staff	0	0	0	1	2	0	0	3
Public Service staff	0	0	0	1	27	0	0	28
Archivists, Curators, and Museum Technicians 25-4010	0	0	0	0	0	0	0	0
Librarians 25-4020	0	0	0	0	0	0	1	1
Library Technicians 25-4030	0	0	0	0	0	0	0	0
Student and Academic Affairs and Other Education Services Occupations 25-2000 + 25-3000 + 25-9000	0	0	0	0	7	0	0	7
Management Occupations 11-0000	0	0	0	1	9	0	8	18
Business and Financial Operations Occupations 13-0000	0	0	0	0	0	0	10	10
Computer, Engineering, and Science Occupations 15-0000 + 17-0000 + 19-0000	0	0	0	1	8	0	17	26
Community, Social Service, Legal, Arts, Design, Entertainment, Sports, and Media Occupations 21-0000 + 23-0000 + 27-0000	0	0	0	0	0	0	35	35
Healthcare Practitioners and Technical Occupations 29-0000	0	0	0	0	0	0	5	5
Service Occupations 31-0000 + 33-0000 + 35-0000 + 37-0000 + 39-0000								12
Sales and Related Occupations 41-0000								3
								61

Office and Administrative Support Occupations 43-0000	
Natural Resources, Construction, and Maintenance Occupations 45-0000 + 47-0000 + 49-0000	36
Production, Transportation, and Material Moving Occupations 51-0000 + 53-0000	5
Graduate Assistants	351
Teaching 25-1191	170
Research	115
Other 11-0000, 13-0000, 15-0000, 17-0000, 19-0000, 21-0000, 23-0000, 27-0000, 25-4000, 25-4010, 25-4020, 25-4030, 25-2000, 25-3000, 25-9000, 29-0000	66
Total	993

Institution: University of Missouri-St Louis (178420) Part H - New Hires, Full-time Instructional Staff by Tenure Status							ser ID: 29C0	0011	
	Numb	er of Newly I	Hired Full-tir	<u>me P</u> ermaneı	nt Ins <u>tructiona</u>	l Staff			
	(Hired	d full-time bet	ween Nove	mber 1, 2015	5 - October 31	, 2016)			
Report race for no	<ul> <li>Report Hispanic/Latino individuals of any race as Hispanic/Latino</li> <li>Report race for non-Hispan ic/Latino individuals only</li> <li>Include Primarily Instruction and Instructi on Combined with Research and Public Service</li> </ul>								

Institution: University of Missouri-St Louis (178420)

Part H - New Hires, Full-time St aff by Occupational Category

User ID: 29C0011

### Number of Newly Hired Full-time Staff

(Hired full-time between November 1, 2015 - October 31, 2016)

- Report Hispanic/Latino individuals of any race as Hispanic/Latino
- Report race for non-Hispan ic/Latino individuals only

#### Men

Men				
Race/ethnicity	Instructional Staff (from Part H, screen 1)	Research staff	Public Service staff	<u>Library and Student and Academic Affairs</u> <u>and Other Education Services</u> <u>Occupations</u> 25-4000 + 25-2000 + 25-3000 + 25-9000
Nonresident alien	2	0	0	0
Hispanic/Latino	0	0	1	0
American Indian or Alaska Native	0	0	0	0
<u>Asian</u>	0	0	0	0
Black or African American	1	0	0	1
Native Hawaiian or Other Pacific Islander	0	0	0	0
<u>White</u>	4	0	1	1
Two or more races	0	0	0	0
Race and ethnicity unknown	2	0	0	0
Total men	9	0	2	2

Race and ethnicity unknown	2	0	0	1
Total women	20	2	3	4
Total (men+women)	29	2	5	6

Institution: University of Missouri-St Louis (178420)

Part H - New Hires, Full-time St aff by Occu

aff by Occupational Category

User ID: 29C0011

### Number of Newly Hired Full-time Staff

(Hired full-time between November 1, 2015 - October 31, 2016)

- Report Hispanic/Latino individuals of any race as Hispanic/Latino
- Report race for non-Hispan ic/Latino individuals only

	Management	Duainaga and	Computer,	Community, Social	
Race/ethnicity (	Occupations 11-0000	Business and Financial Operations Occupations 13-0000	Engineering, and Science Occupations 15-0000 + 17-0000	Service, Legal, Arts, Design, Entertainment, Sports, and Media Occupations 21-0000 + 23-0000 + 27-0000	Healthcare Practitioners and Technical Occupations 29-0000
Nonresident alien	0	0	1	0	0
Hispanic/Latino	0	0	0	1	0
American Indian or Alaska Native	0	0	0	0	0
<u>Asian</u>	0	0	0	1	1
Black or African American	0	1	0	0	0
Native Hawaiian or Other Pacific Islander					

Print Forms (data) Page 52 of 59

Native Hawaiian or Other Pacific Islander	0	0	0	0	0
White	8	0	2	11	2
Two or more races	0	0	0	0	0
Race and ethnicity unknown	1	0	1	2	0
Total women	9	4	5	22	2
Total (men+women)	13	8	8	32	3

Print Forms (data) Page 55 of 59

Institution: University of Missouri-St Louis (178420)

Human Resources Survey Evaluation

Were any staff members difficult to categorize? If so, please explain in the box below.

Institution: University of Missouri-St Louis (178420)

User ID: 29C0011

Prepared by

0	0	0
0	0	

Institution: University of Missouri-St Louis (178420) User ID: 29C0011

Summary

#### **Human Resources Component Summary**

IPEDS collects important information regarding your institution. All data reported in IPEDS survey components become available in the IPEDS Data Center and appear as aggregated data in various Department of Education reports. Additionally, some of the reported data appears specifically for your institution through the College Navigator website and is included in your institution's Data Feedback Report (DFR). The purpose of this summary is to provide you an opportunity to view some of the data that, when accepted through the IPEDS quality control process, will appear on the College Navigator website and/or your DFR. College Navigator is updated approximately three months after the data collection period closes and Data Feedback Reports will be available through the <u>Data Center</u> and sent to your institution's CEO in November 2016.

Please review your data for accuracy. If you have questions about the data displayed below after reviewing the data reported on the survey screens, please contact the IPEDS Help Desk at: 1-877-225-2568 or <a href="mailto:ipedshelp@rti.org">ipedshelp@rti.org</a>.

Print Forms (data) Page 59 of 59

User ID: 29C0011

Institution: University of Missouri-St Louis (178420)

Edit Report

### **Human Resources**

University of	of Missouri-St Louis (178420)			
Source	Description	Severity	Resolved	Options
Global Edi	ts			
Perform Edits	The sum of Instructors (Men) reported in the <9, 9, 10, 11, and 12 month categories must equal the total Instructors (Men) reported in part A. Please correct your data. (Error #1409)	Fatal	Yes	
Reason:	Overridden by administrator. They do total. Edit error incorrectly included <9 mg	o. in the sum.	JI	
Screen: B2	2 - FT Non-instructio nal, Occupation and Tenure - 1			
Upload File	This number is outside the expected range of between 1 and 30 based on the prior year value. Please correct your data or explain. (Error #1387)	Explanation	Yes	
Reason:	There are no full-time non-instructional staff in this category to report this year.			
Screen: G	- Salaries Worksheet			
Perform Edits	The calculated total number of staff (men+women) in the Balance column of the Salaries Worksheet screen in Part G is greater than or equal to the number of full-time instructional staff reported on Less-than-annual contracts in Part A. The Balance column should only include staff whose annual salary covers fewer than 9 months worked. Please confirm that the data reported are correct. (Error #1390)	Confirmation	Yes	
Related Screens:	A2 - FT Instructional, Function, G - Salaries Worksheet			
Screen: D	- Graduate Assistants			
Upload File	This number is outside the expected range of between 30 and 60 based on the prior year value. Please correct your data or explain. (Error #1387)	Explanation	Yes	

Reason: There was a net gain of 16 "Other" graduate students who were classified Research from the prior year.